ALAMEDA COUNTY

Social Services Agency April 2016 MONTHLY REPORT



Our Mission To promote the economic and social well being of individuals, families, neighborhoods and communities.

Our agency is comprised of over 2,400 individuals working collectively and in partnership with community based organizations to serve the needs of the community.







Child Welfare

Child Welfare (CW) provides services to improve the lives of children and families in Alameda County by serving children and youth who have experienced, or are at risk of experiencing, abuse or neglect.

1,870

Mar-15

39.9%

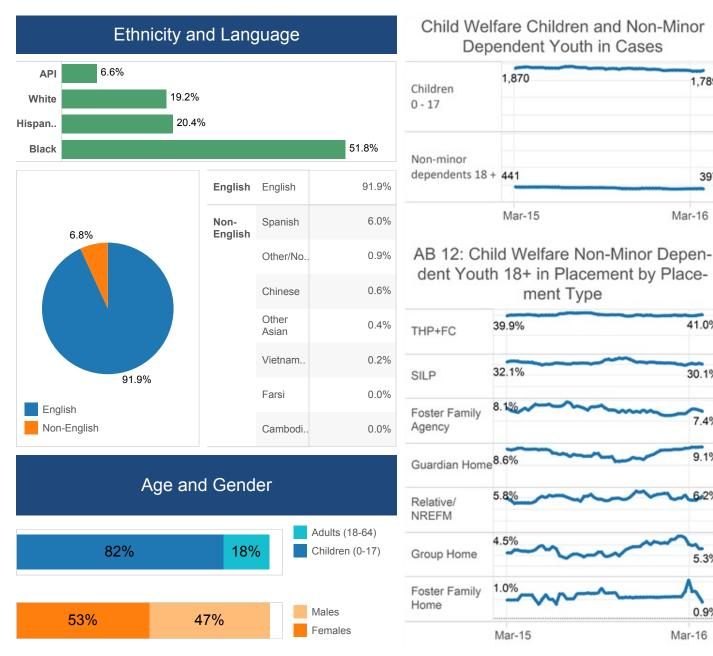
32.1%

8.1

4.5%

.0%

Mar-15



Child Welfare Children and Non-Minor Dependent Youth in Cases

ment Type

1,789

397

Mar-16

Child Welfare Children and Non-Minor **Dependent Out-Of-Home Placements**




Child Welfare Children 0 - 17 in Placement by Placement Type

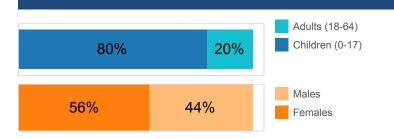
41.0%	Relative/ NREFM		43.1%
30.1%	Foster Family Agency	25.4%	26.9%
7.4%	Guardian Home	13.5%	11.5%
9.1%	Group Home	9.5%	10.1%
<u>6</u> 2%	Foster Family Home	9.9%	8.0%
5.3%	THP+FC	0.3%	0.5%
~^ 0.9%	SILP	0.1%	0.1%
Mar-16		Mar-15	Mar-16

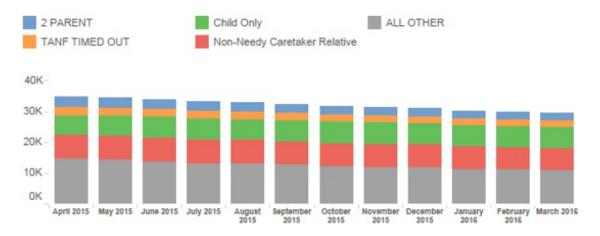
CalWORKs

The California Work Opportunity and Responsibility to Kids (CalWORKs) Program provides time-limited cash aid, employment and employment support services to eligible adults with children.

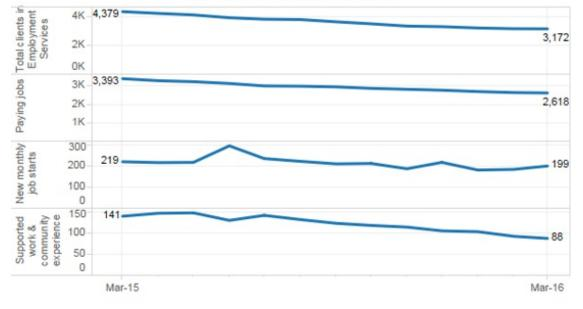


Age and Gender





Welfare to Work Individuals*

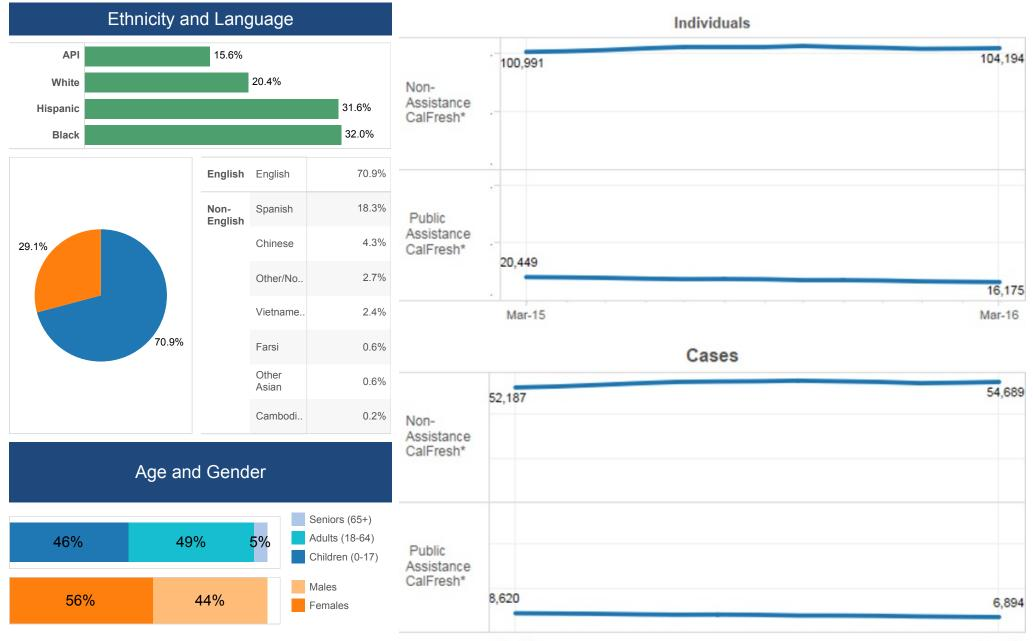


Cas	es
March 2015	16,528
March 2016	14,088
% Change	-14.8%

* Definition of terms on last page **Asian Pacific Islander

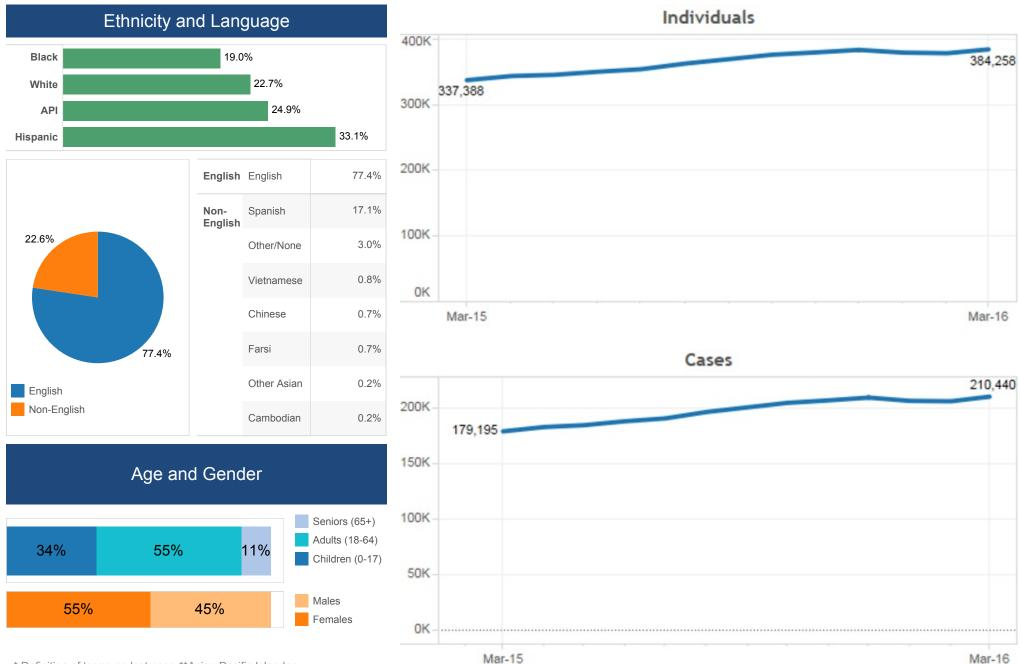
CalFresh

CalFresh (formerly known as Food Stamps) is California's version of the Federal Supplemental Nutrition Assistance Program (SNAP). The CalFresh Program helps to improve the health and well-being of qualified households and individuals by providing them a means to meet their nutritional needs.



Medi-Cal

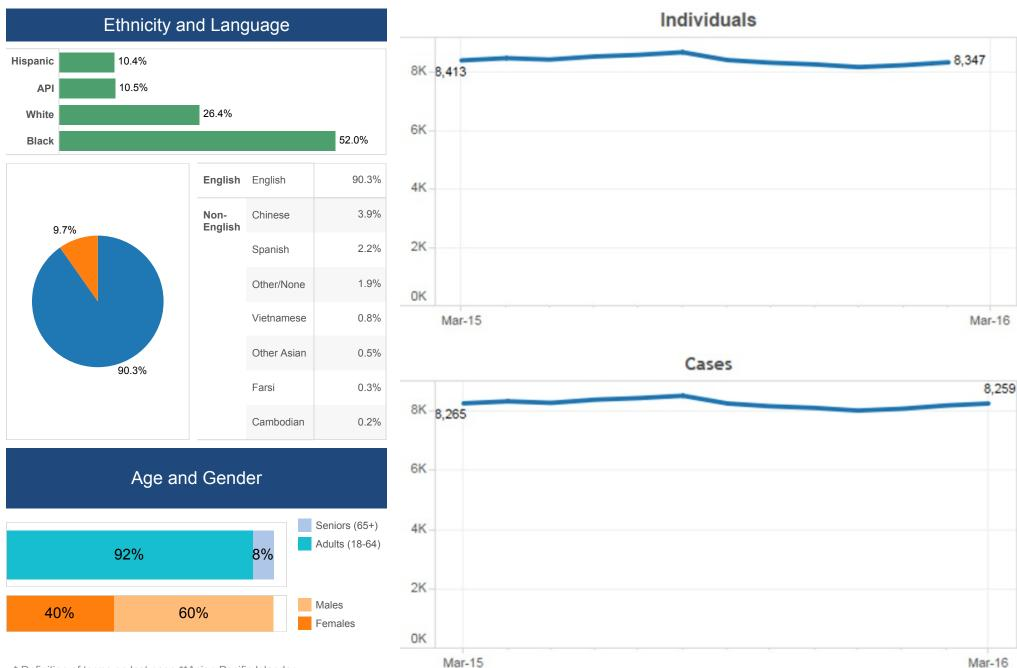
Medi-Cal (MC) provides coverage for comprehensive medical services for low-income children, families, seniors, and persons with disabilities of Alameda County.



4

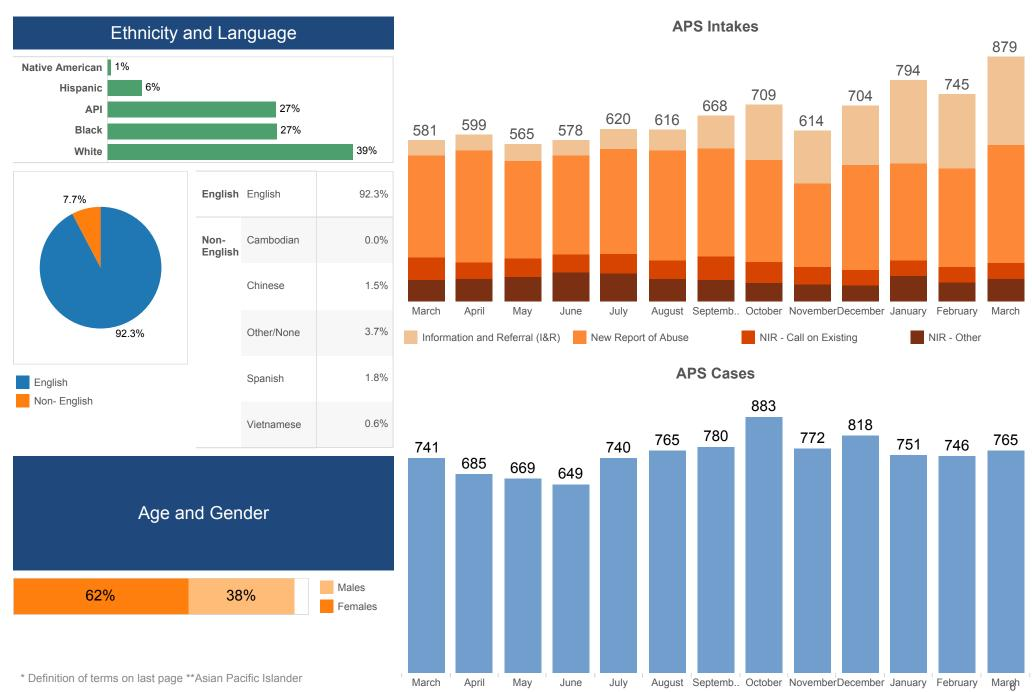
General Assistance

General Assistance (GA) provides cash aid to indigent adults and emancipated minors who are legal residents of Alameda County and who have no other means of support.



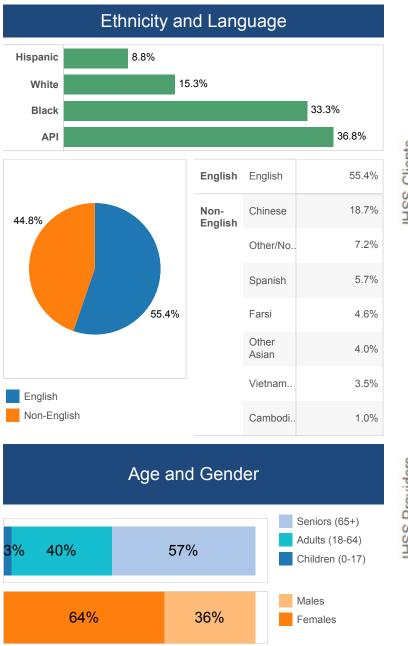
Adult Protective Services

Alameda County Division of Adult Protection (DAP) consists of Adult Protective Services (APS), Office of the Public Guardian-Conservator (PG/PC), and the Public Administrator's Office (PA). Together these programs provide a continuum of services that form a safety net for vulnerable adults

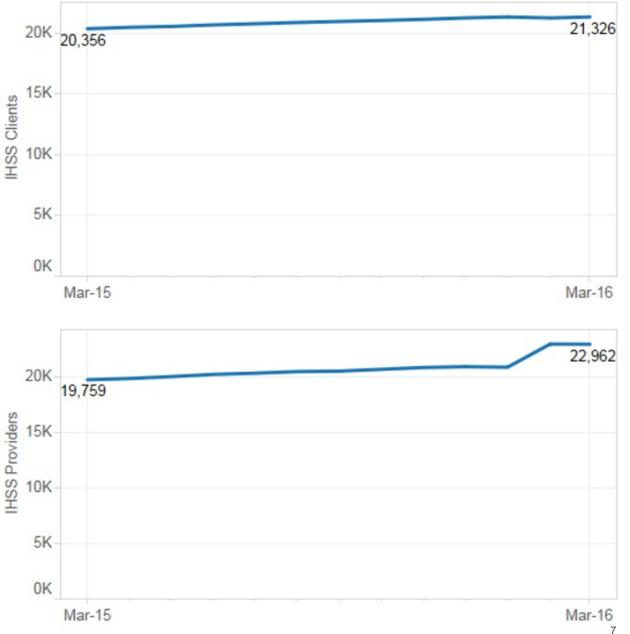


In-Home Supportive Services

IHSS provides homecare for the elderly and persons with disabilities to support them in their own homes and communities, rather than placing them in more restrictive and expensive institutional care settings.



IHSS Clients and Providers



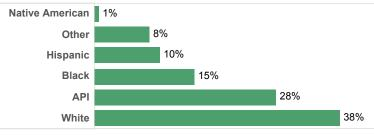
* Definition of terms on last page **Asian Pacific Islander

Area Agency on Aging

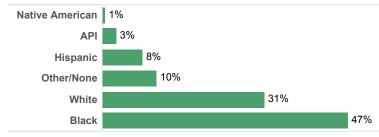
The Alameda County Area Agency on Aging (AAA) prevents isolation, premature institutionalization, abuse, and negative health outcomes for seniors. In partnership with County-based adult services programs and a wide network of community-based organizations, the AAA provides a continuum of care that is both responsive to seniors' needs and flexible in design.

Ethnicity and Language



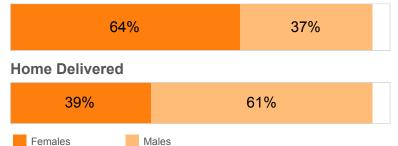












Access to Nutritious Food

Congregate and Home Delivered Meals provide meals to Alameda County Seniors who cannot prepare or obtain nutritionally adequate meals for themselves. These meals assist clients to maintain a nutritious diet.

Total Individuals Served: 3,509





April 2016

Demographics by Program - Individuals

	Medi-Cal <u>384,258</u>		CalFresh <u>120,369</u>		CalWORKs 29,686		IHSS 21.326		General Assistance <u>8.421</u>		Child Welfare			
Total Pers ons*											<u>2,189</u>		<u>1,542</u>	
											All Cases		In Care	
Senior Males	16,649	4.3%	2,500	2.1%		0.03%	3,588	17%	245	2.9%				
Senior Females	25,456	6.6%	3,562	3.0%	2	0.01%	8,537	40%	395	4.7%				
Adult Males	90,701	24%	23,061	19%	1,165	3.9%	3,597	17%	4,788	57%	142	6.5%	117	7.6%
Adult Females	120,556	31%	35,521	30%	4,643	15.6%	4,888	23%	2,992	36%	258	12%	222	14%
Child Males	66,384	17%	27,900	23%	11,832	40%	488	2.3%		0.0%	897	41%	604	39%
Child Females Ethnicity	64,512	17%	27,827	23%	12,035	41%	228	1.1%	1	0.01%	892	41%	599	39%
API	95,506	24.9%	18,789	16%	2,401	8.1%	7,850	37%	888	10.5%	144	6.6%	83	5.4%
Black	73,066	19.0%	38,479	32%	12,463	42%	7,092	33%	4,379	52%	1,134	52%	861	56%
Hispanic	127,015	33.1%	38,077	32%	9,841	33%	1,870	8.8%	876	10%	446	20%	287	19%
Native American	1,118	0.3%	442	0.4%	59	0.2%	60	0.3%	54	0.6%	41	1.9%	32	2.1%
White	87,165	22.7%	24,567	20%	4,922	17%	3,254	15%	2,221	26%	420	19%	277	18%
Other/None Language	338	0.1%	14	0%	0	0.0%	1,200	6%	2	0.0%	4	0.2%	2	0.1%
English	245,990	64%	85,294	71%	22,973	77%	11,807	55%	7,600	90%	2,012	92%	1,437	93%
Non-English	138,268	36%	8,650	29%	6,713	23%	9,519	45%	821	10%	177	8.1%	105	6.8%
Cambodian	565	0.1%	51	0.2%	51	0.2%	214	1.0%	15	0.2%		0%		0.0%
Chinese	29,574	7.7%	1,283	4.3%	217	0.7%	3,993	18.7%	326	3.9%	13	0.6%	3	0.2%
Farsi	1,942	0.5%	189	0.6%	199	0.7%	975	4.6%	24	0.3%	1	0.0%		0.1%
Spanish	82,195	21%	5,443	18.3%	5,077	17.1%	1,208	5.7%	181	2.2%	131	6.0%	81	5.3%
Vietnamese	8,794	2.3%	699	2.4%	228	0.8%	754	3.5%	68	0.8%	4	0.2%		0.0%
Other Asian	4,441	1.2%	174	0.6%	62	0.2%	843	4.0%	45	0.5%		0.4%	2	0.1%
Other/None	10,757	2.8%	811	2.7%	879	3.0%	1,532	7.2%	162	1.9%	20	0.9%	18	1.2%

April 2016

Individuals by Program and City of Residence																
			Individ	duals*	* Medi-Cal		CalFresh		CalWORKs		IHSS		General Assistance		Child Welfare	
Location	City Population	% of County	Clients	% of Pop	Clients	% of Pop	Clients	% of Pop	Clients	% of Pop	Clients	% of Pop	Clients	% of Pop	Clients	% of Pop
North County	646,269	40.5%	187,757	29.1%	178,525	27.6%	68,759	10.6%	17,927	2.8%	12,119	1.88%	5,737	0.9%	697	0.11%
Oakland	410,603	25.8%	153,153	37.3%	145,525	35.4%	59,470	14.5%	15,948	3.9%	9,911	2.41%	5,041	1.2%	598	0.15%
Berkeley	118,780	7.4%	14,651	12.3%	13,773	11.6%	4,197	3.5%	902	0.8%	1,186	1.00%	459	0.4%	37	0.039
Alameda	76,638	4.8%	14,001	18.3%	13,526	17.6%	3,717	4.9%	784	1.0%	761	0.99%	162	0.2%	45	0.069
Albany	18,565	1.2%	2,936	15.8%	2,841	15.3%	556	3.0%	149	0.8%	74	0.40%	11	0.1%	7	0.04%
Piedmont	11,113	0.7%	518	4.7%	497	4.5%	70	0.6%	3	0.03%	33	0.30%		0.1%	1	0.019
Emeryville	10,570	0.7%	2,498	23.6%	2,364	22.4%	749	7.1%	140	1.3%	154	1.46%	57	0.5%		0.099
Tri-City	343,499	21.5%	63,601	19%	61,704	18.0%	13,492	3.9%	2,933	0.9%	3,639	1.06%	694	0.2%	152	0.049
Fremont	226,551	14.2%	36,095	15.9%	35,005	15.5%	7,211	3.2%	1,473	0.7%	2,080	0.92%	444	0.2%	80	0.049
Union City	72,744	4.6%	17,478	24.0%	16,991	23.4%	3,976	5.5%	896	1.2%	1,064	1.46%	151	0.2%	49	0.079
Newark	44,204	2.8%	10,028	22.7%	9,709	22.0%	2,306	5.2%	563	1.3%	495	1.12%	100	0.2%	23	0.05
entral County	326,170	20.5%	114, 136	35.0%	110,030	33.7%	31,845	9.8%	7,260	2.2%	4,548	1.39%	1,663	0.5%	397	0.129
Hayward	152,889	9.6%	64,227	42.0%	61,853	40.5%	18,711	12.2%	4,449	2.9%	2,430	1.59%	1,093	0.7%	212	0.149
San Leandro	88,441	5.5%	33,324	37.7%	32,174	36.4%	9,153	10.3%	2,047	2.3%	1,428	1.61%	386	0.4%	108	0.129
Castro Valley	61,388	3.8%	9,460	15.4%	9,118	14.9%	2,123	3.5%	397	0.6%	374	0.61%	107	0.2%	48	0.089
San Lorenzo	23,452	1.5%	7,125	30.4%	6,886	29.4%	1,858	7.9%	367	1.6%	316	1.35%	78	0.3%	29	0.129
Valley	216,684	13.6%	24,208	11.2%	23,521	10.9%	4,983	2.3%	1,151	0.5%	893	0.41%	267	0.1%	76	0.049
Livermore	85,990	5.4%	12,780	14.9%	12,386	14.4%	3,109	3.6%	759	0.9%	335	0.39%	172	0.2%	46	0.05
Pleasanton	74,850	4.7%	6,122	8.2%	5,990	8.0%	851	1.1%	164	0.2%	249	0.33%	48	0.1%	13	0.02
Dublin	55,844	3.5%	5,306	9.5%	5, 145	9.2%	1,023	1.8%	228	0.4%	309	0.55%	47	0.1%	17	0.03
Other	61,947	3.9%	10,647	17.2%	10,477	16.9%	1,290	2.1%	415	0.7%	127	0.21%	60	0.1%	854	1.389
County Total	1,594,569	100.0%	400,446	25.1%	384,258	24.1%	120,369	7.5%	29,686	1.9%	21,326	1.34%	8,421	1%	2,100	0.139

Source: California Department of Finance, Demographic Research Unit, California State Census Data, City/County Population Estimates 2015; Alameda County Social Services Agency, CALWIN Data Extract MR0009E, Geographic Information and Census Tract Extract

* These are individuals receiving aid from one or more county programs, listed by city of residence. This total does not include Adult & Aging, or add up to the total of all seven programs

Definitions and Terms

CalWORKs

Two Parent Families - Families with children living in the home with two non-disabled, natural or adoptive parents

Non-Needy Caretaker - Families with children living in the home whose natural or adoptive parents are ineligible or excluded from receiving assistance. TANF Timed-Out - Families with children living in the home whose parents are ineligible for receiving assistance because an adult head-of-household or spouse of

a head-of-household has received Federal TANF assistance for a total of 48 cumulative months

Child Only -Families with children living in the home whose parents are ineligible for receiving assistance

Total clients in Welfare to Work- All active CalWORKs adults who have been registered into the Welfare to Work (WTW) program. WTW is the mandatory employment and training program for CalWORKs adults. Clients must register for WTW unless exempted for a condition that prevents them from working. All registered WTW clients are not actively engaged in the program, as they may be scheduled for activities that have not yet begun, between activities, or non-compliant prior to sanction.

Supported work & community experience - Includes public or private sector employment, under the close supervision of the activity provider, that helps provide basic job skills, and can help lead to eventual unsubsidized employment.

Paying jobs - Includes unsubsidized and subsidized public, private sector and self-employment.

<u>CalFresh</u>

Non Assistance CalFresh – Client receives CalFresh assistance only Public Assistance CalFresh – Client receives CalFresh in addition to other county assistance (e.g. CalWORKs)

Child Welfare Placement Definitions

THP+FC - Transitional Housing Program for Non-Minor Dependents in extended foster care

SILP - Supervised Independent Living Placement

Guardian Home - Placement with court appointed legal guardian

Relative/NREFM - Relative / Non Relative Extended Family Member

Group Home - 24-Hour staffed residential and/or treatment facility for foster youth

Foster Family Agency – An agency that provides foster homes through a network of providers they supervise; licensed through Community Care Licensing *Foster Family Home* - County sponsored foster care home